

Automotive Experiences

Vol. 2 No. 2 (2019) pp. 34-40



Available online at http://journal.ummgl.ac.id/index.php/AutomotiveExperiences p-ISSN: 2615-6202 e-ISSN: 2615-6636

Research Paper

Article Info

Submitted: 24/07/2019

Revised:

27/07/2019

29/07/2019

Accepted:

Converting Vehicle to LPG/Vigas: A Simple Calculator to Assess Project Feasibility

Eko Muh Widodo¹⁺, Muhammad Imron Rosyidi¹, Tuessi Ari Purnomo¹, Muji Setiyo²

¹Department of Industrial Engineering, Universitas Muhammadiyah Magelang, Indonesia, 56172 ²Department of Automotive Engineering, Universitas Muhammadiyah Magelang, Indonesia, 56172

Email: emwidodo@ummgl.ac.id

doi: https://doi.org/10.31603/ae.v2i2.2744



Published by Automotive Laboratory of Universitas Muhammadiyah Magelang collaboration with Association of Indonesian Vocational Educators (AIVE)

Abstract

Until 2018, WLPGA reported more than 27 million LPG-fueled vehicles operate throughout the world. However, even though the Indonesian government has promoted LPG as an alternative fuel since the 1980s, its growth has not been seen. One of the reasons for the slow conversion program from gasoline to LPG/Vigas is the uncertainty of gathered profit or loss. Therefore, this article presents a simple calculator to assess the feasibility of investing in vehicle conversion, from gasoline to LPG/Vigas. A simple calculator developed with MS. Excel, with a standard economic parameter for an investment feasibility study. Input parameters including the estimated annual mileage, fuel consumption, gasoline prices, LPG / Vigas prices, the cost of the converter kit and its installation, engine standardization costs, maintenance costs with gasoline, and maintenance costs with LPG are considered to produce output parameters that include Break Even Point (BEP), Payback period (PP), Net Present Value (NPV), and Internal Rate of Return (IRR).

Key words: LPG Vehicles, Converting, Economic Analysis

Abstrak

Sampai tahun 2018, WLPGA melaporkan lebih dari 27 juta kendaraan berbahan bakar LPG beroperasi di seluruh dunia. Namun demikian, meskipun pemerintah Indonesia telah mempromosikan LPG sebagai bahan bakar alternative sejak tahun 1980an, sampai sekarang belum terlihat petumbuhan yang signifikan. Salah satu dugaan penyebab lambatnya program konversi dari bensin ke LPG/Vigas adalah ketidakpastian laba atau rugi. Oleh karena itu, artikel ini menyajikan sebuah kalkulator sederhana untuk menghitung kelayakan investasi konversi kendaraan, dari bensin ke LPG/Vigas. Sebuah kalkulator sederhana dikembangkan dengan MS. Excel, dengan standar parameter ekonomi untuk sebuah studi kelayakan investasi. Parameter input yang mencakup estimasi jarak tempuh tahunan, konsumsi bahan bakar, harga bensin, harga LP/Vigas, biaya konversi, biaya standarisasi mesin, biaya perawatan dengan bensin, dan biaya perawatan dengan LPG dipertimbangkan untuk menghasilkan parameter output yang mencakup Break Even Point (BEP), Payback Period (PP), Net Present Value (NPV), and Internal Rate of Return (IRR).

Kata Kunci: Kendaraan LPG, Konversi, Analisis Ekonomi

1. Introduction

BΥ

Recently, congestion in major cities in Indonesia has been a serious concern for

stakeholders. Congestion does not only affect driving time and driving stress, but also causes pollution and waste of fuel [1], [2]. In the future,

This work is licensed under a Creative Commons Attribution-NonCommercial 4.0 • International License NC

Symbol				
Ci	:	Cash inflow (IDR)		
Со	:	Cash outflow (IDR)		
i	:	Bank interest (%)		
Io	:	Capital cost (IDR)		
п	:	Period (month)		
S	:	Salvage value (IDR)		
Abbreviation				
BEP	:	Break Even Point		
ICE	:	Internal Combustion Engine		
IRR	:	Internal Rate of Return		
LPG	:	Liquefied Petroleum Gas		
NPV	:	Net Present Value		
OEM	:	Original Equipment Manufacturer		
PP	:	Payback Period		

electricity-based vehicles such as Electrified Vehicles, Hybrid Electric Vehicle (HEV), Plug in Hybrid Electric Vehicle (PHEV), Battery Electric Vehicle (BEV) and Fuel Cell Electric Vehicle (FCEV) will be the orientation of the development of automotive propulsion systems that are more environmentally friendly and sustainable [3].

However, the total price of ownership of electric-based vehicles is still relatively high to vehicles based on internal compared combustion engines (ICE), which are commercially available. Therefore, the application of alternative fuels such as Compressed Naural Gas (CNG) and Liquefied Petroleum Gas (LPG) is reasonable to reduce pollution, though both of them share disadvantages due to their properties, especially in output power [4], [5].

In developed countries such as the United States, Japan, Australia, South Korea and countries in Europe LPG-fueled vehicles are available as Original Equipment Manufacturer (OEM) products. On the contrary, in developing countries such as in India and Thailand, the practice of using LPG is dominated by conversion systems. For OEM products, LPG kits technology has equalled Multi Point Injection (MPI) and Gasoline Direct Injection (GDI) technology for gasoline engines, but for LPG conversion vehicles, many still use Vapor Phase Injection (VPI) and even Converter-Mixer (CM).

There are several types of costs that must be considered by the vehicle owners and the government before converting private vehicles or public fleet to LPG. Liu et al. [6] identify costs for conversion, which include capital costs, maintenance costs, and fuel costs. However, the report does not specify the components included in the three main costs. In the online cost calculator for calculating BEP of LPG compared to gasoline, it is also only globally available which identifies annual mileage, conversion costs, and differences in gasoline prices with LPG [7]–[9].

Meanwhile, there are several additional costs that must be included in the calculation to get the right investment decision. Based on the experience of a number of countries that have successfully promoted LPG as a substitute for gasoline, there is a significant role for the government so that the vehicle owners are interested in converting their vehicles to LPG, for example by reducing annual taxes and inspection cost or providing tax amnesty [10]–[12].

According to the conversion provisions provided by Propane Education and Research Council [13], [14], not all vehicles that come to conversion facilities can be served directly. A number of technical requirements must be met for the car to be converted, including a complete mechanical inspection of the engine from oil compression pressure, leakage, noise and emissions. If the technical requirements are not completed, the vehicle owner must incur additional costs before conversion as the cost of standardization. This machine cost is unpredictable, depending on the condition of the vehicle to be converted. Therefore, the conversion cost model is presented in Figure 1, as reported in previous authors' study [15].

Therefore, this paper presents a simulation of conversion calculator from gasoline to LPG that has considered the pre-conversion cost and the difference in maintenance costs, considering that LPG-fueled vehicles have the opportunity to use engine oil longer than vehicles operating with gasoline [16].

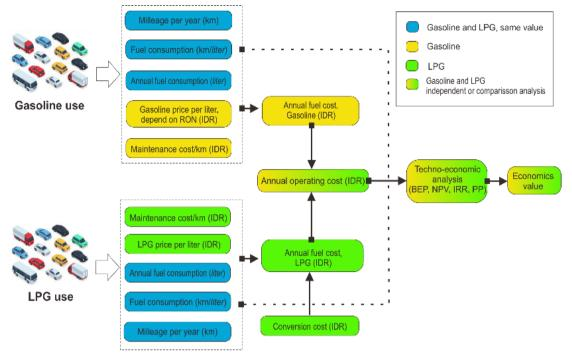


Figure 1. Modeling for calculator formula [15].

2. Method and Steps to Create Calculator

2.1. Cost Analysis

As mentioned earlier, there are several costs that must be considered by vehicle owners to convert to LPG, which can be grouped into capital costs, fuel costs, and maintenance costs. This calculator can be used as a means to help calculate quickly based on input parameters entered. These input parameters include:

- a) estimated annual mileage,
- b) fuel consumption,
- c) gasoline price,
- d) LPG / Vigas price,
- e) the cost of the converter kit and its installation,
- f) engine standardization costs,
- g) maintenance costs with gasoline, and
- h) maintenance costs with LPG. As an output, this calculator can display:
- a) Break Even Point (BEP),
- b) Payback period (PP),
- c) Net Present Value (NPV), and
- d) Internal Rate of Return (IRR)

2.2. Sheet Organizing

This calculator is made in MS. Excel which consists of four sheets, as presented in Table 1.

Table	1. S	heet or	ganizing
-------	-------------	---------	----------

 Instructions Sheet to calculate Break Even Point (BEP) and Payback Period (PP) Sheet to display the Net Present Value (NPV) 	Sheet	Description
 and Payback Period (PP) Sheet to display the Net Present Value (NPV) 	1	Instructions
3 Sheet to display the Net Present Value (NPV)	2	Sheet to calculate Break Even Point (BEP)
(NPV)		and Payback Period (PP)
· · · ·	3	Sheet to display the Net Present Value
		(NPV)
4 Sheet to display Internal Rate of Return	4	Sheet to display Internal Rate of Return
(IRR)		(IRR)

With M.S. Excel is further customized, users simply enter numbers in yellow cells. Simulation results are displayed in graphs below to be more easily understood by the user.

2.3. Formula to Calculate Project Feasibility

The feasibility of investing in vehicle conversion from gasoline to LPG uses three main parameters, namely NPV, IRR, and PP, which have been discussed in previous authors' study [17]. NPV is calculated using Equation (1) as follows.

$$NPV = (Ci_0 - Co_i) + \frac{(Ci_1 - Co_1)}{(1+i)} + \frac{(Ci_2 - Co_2)}{(1+i)^2} + \cdots + \frac{(Ci_n - Co_n)}{(1+i)^n} + \frac{S}{(1+i)^n} - I_0$$
(1)

If net profit (Ci - Co) and interest (i) are assumed not to change during the period *n*, and

the salvage values = 0, Equation (1) can be rewritten as Equation (2). Then, IRR is a condition where NPV is equal to 0. If NPV is greater than 0, it means a feasible investment.

$$NPV = \left[\frac{(Ci - Co) x \left[1 - (1 + i)^{-n}\right]}{i}\right] - I_0$$
(2)

After the NPV and IRR are known, the investment valuation is done by calculating the payback period. Payback period is the ratio between the cost of capital and accumulative profit as presented in Eq. (3). If PP is achieved less than the duration of installments, it means a feasible investment.

$$PP = \frac{investment\ costs}{accumulative\ proceed} \tag{3}$$

3. Result and Discussion

3.1. Sheet 1: Instruction

In the instruction sheet, it is written about the description and explanation for each sheet. In this sheet there is also a link to the next sheet just by clicking on the arrow or other appropriate marker, as presented in Figure 2. Instruction sheets can be customized as needed.




Figure 2. Instruction sheet.

3.2. Sheet 2: Break Even Point (BEP) and Payback Period (PP).

In this sheet, an economic formula is applied. See Figure 3, there are several cells that are yellow (editable) and other cells are locked. The value given in the yellow cell will be processed into an output parameter and presented in two graphs. The BEP graph is given on the left and the Payback Period graph is presented on the right. The lines on the BEP graph and the bar in payback period graph change automatically according to the input parameters.

For example, a vehicle is estimated to cover a distance of 20,000 km per year, with a gasoline price of IDR. 9000 and LPG/Vigas of IDR. 5100, and conversion cost reaching IDR. 20 million, BEP will be obtained at 51,000 km with a payback period up to 31 months. This BEP will be faster if conversion costs are lower, as discussed in the previous study [15]. In this case, the consumption of gasoline and LPG is assumed to be the same because gasoline and LPG have almost the same content energy, around 46 MJ/kg. In Indonesia, LPG / Vigas is sold at gas stations in lsp (Gasoline Gallon Equivalent, GGE).




Figure 3. BEP and payback period sheet

3.3. Sheet 3 and 4: Net Present Value (NPV) and Internal Rate of Return (IRR)

Furthermore, after the BEP and payback period are known, the more important thing is NPV (sheet 3) which describes how feasible an investment is, based on the input parameters given in sheet 2. This calculator easily assesses the feasibility of the project by changing the value of capital costs, bank interest, and the estimated residual value of all equipment purchased at the beginning of the investment as shown in Figure 4 and Figure 5, respectively.

Compared to three calculators that are available online [7]–[9], this calculator has an additional feature in the form of investment feasibility parameters that have not been displayed in all three sources. However, they have other features, in the form of emission estimation and gasoline-LPG ratio factor, which have not been considered in this study.

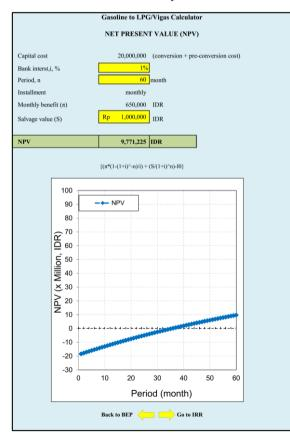


Figure 4. Net Present Value (NPV) sheet

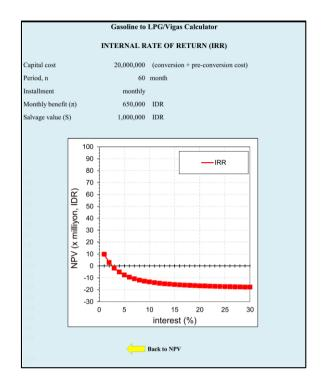


Figure 5. Internal Rate of Return (IRR) sheet

The results of this study can also be used by stakeholders in order to succeed in emission reduction and clean air programs. To promote LPG / Vigas as an alternative fuel, the government can provide incentives, both fiscal and non-fiscal, as practiced in several countries [18], [19]. Fiscal incentives can be provided by tax breaks and LPG price subsidies, while non-fiscal incentives can be realized as strict regulations on emissions, requiring official vehicles to switch to LPG, and other regulations related to clean air projects. However, even though sometimes LPG prices are less competitive, the environmental effects of LPG-fueled vehicles are better than gasoline vehicles, through proper conversion [20], [21].

4. Conclusion

This calculator can help for quick decision making in planning conversion from gasoline to LPG or to other alternative fuels such as CNG. The effect of changes in input parameters can directly know the output, in the form of numbers and graphs. This calculator can be used by public transport entrepreneurs, private vehicle owners, as well as local governments as supporting tools to make decisions. An investment is considered feasible if NPV > 0, IRR > *i*, and PP < n. Of course,

these parameters still have to consider risk factors if there is a change in the input parameters. In the near future, this calculator will be developed into an Android-based application, which is expected to be one form of down streaming and commercializing research products.

Acknowledgement

This article is an additional output from the university's flagship research, funded by the Ministry of Research, Technology and Higher Education, Republic of Indonesia in 2018-2019. Excel formula for each output parameter on each sheet of this calculator is available in preprint on OSF.

References

- [1] B. A. Prasetyo, D. A. Rizani, M. Setiyo, N. Widodo, Saifudin, and B. C. Purnomo, "Estimasi Pemborosan Bahan Bakar Akibat Kemacetan Menggunakan Analisis Citra Google Map (Studi Kasus pada Simpang Armada Town Square Mall Magelang)," *Automotive Experiences*, vol. 1, no. 2, pp. 36– 42, 2018.
- [2] G. Sugiyanto, S. Malkhamah, A. Munawar, and H. Sutomo, "Estimation of Congestion Cost of Private Passenger Car Users in," *Civil Engineering Dimension*, vol. 12, no. 2, pp. 92– 97, 2010.
- [3] I. C. Setiawan, "Policy Simulation of Electricity-Based Vehicle Utilization in Indonesia (Electrified Vehicle - HEV, PHEV, BEV and FCEV)," *Automotive Experiences*, vol. 2, no. 1, pp. 1–8, 2019.
- [4] R. M. Susanto and M. Setiyo, "Natural Gas Vehicle (NGV): Status Teknologi dan Peluang Pengembangannya," *Automotive Experiences*, vol. 1, no. 1, pp. 1–6, 2018.
- [5] B. C. Purnomo and N. Widodo, "Torque and Power Characteristics of Single Piston LPG-Fueled Engines on Variations of Ignition Timing," *Automotive Experiences*, vol. 2, no. 1, pp. 22–27, 2019.
- [6] E. Liu, S. Y. Yue, and J. Lee, "A Study On LPG As A Fuel For Vehicles," *Research and Library Services Division Legislative Council Secretariat*, no. March, 1997.

- [7] RAA, "LPG Calculator." [Online]. Available: https://www.raa.com.au/motoring-androad-safety/car-advice/lpg-calculator. [Accessed: 17-May-2018].
- [8] MyLPG, "Autogas savings calculator." [Online]. Available: https://www.mylpg.eu/autogascalculator#graph. [Accessed: 17-May-2018].
- [9] Fleet News, "Fuel Cost Calculator." [Online]. Available: https://www.fleetnews.co.uk/costs/fuel-costcalculator/?FuelType=3. [Accessed: 17-May-2018].
- [10] V. Leung, "Slow diffusion of LPG vehicles in China-Lessons from Shanghai, Guangzhou and Hong Kong," *Energy Policy*, vol. 39, no. 6, pp. 3720–3731, 2011.
- [11] L. Raslavičius, A. Keršys, S. Mockus, N. Keršiene, and M. Starevičius, "Liquefied petroleum gas (LPG) as a medium-term option in the transition to sustainable fuels and transport," *Renewable and Sustainable Energy Reviews*, vol. 32, pp. 513–525, 2014.
- [12] C. Abdini and H. Rahmat, "Switching to gas is an alternative policy options in solving the problem of subsidized fuel," *Rubric Policy*, *Ministry of State Secretariat of the Republic of Indonesia*, 2013. [Online]. Available: http://www.setneg.go.id/. [Accessed: 14-Feb-2016].
- [13] Propane Education and Research Council, Converting Vehicles to Propane Autogas Part 1 : Installing Fuel Tanks and Fuel Lines. Washington, D.C, 2011.
- [14] Propane Education and Research Council, Converting Vehicles to Propane Autogas Part 2: Installing Underhood Components. Washington, D.C, 2011.
- [15] M. Setiyo, E. M. Widodo, M. I. Rosyidi, T. A. Purnomo, B. S. Rahardja, and S. Suryantoro, "Economic Values and CO2 Simulation on the Application of LPG for Public Fleets in Magelang, Indonesia: Executive Data to Support the Clean City Program," *Periodica Polytechnica Transportation Engineering*, pp. 1– 14, 2019.
- [16] D. Kalra and M. V. Kumar, "Effects of LPG

on the performance and emission characteristics of SI engine - An Overview," *International Journal of Engineering Development and Research*, vol. 2, no. 3, pp. 2997–3003, 2014.

- [17] M. Setiyo, S. Soeparman, N. Hamidi, and S. Wahyudi, "Techno-economic analysis of liquid petroleum gas fueled vehicles as public transportation in Indonesia," *International Journal of Energy Economics and Policy*, vol. 6, no. 3, pp. 495–500, 2016.
- [18] K. Troncoso and A. Soares da Silva, "LPG fuel subsidies in Latin America and the use of solid fuels to cook," *Energy Policy*, vol. 107, no. April, pp. 188–196, 2017.

- [19] WLPGA, "Autogas Incentive Policies," Neuilly-sur-Seine, 2018.
- [20] P. Bielaczyc, A. Szczotka, and J. Woodburn, "A comparison of exhaust emissions from vehicles fuelled with petrol, LPG and CNG," in *IOP Conference Series: Materials Science and Engineering*, 2016, vol. 148, no. 1.
- [21] J. W. Lee, H. S. Do, S. I. Kweon, K. K. Park, and J. H. Hong, "Effect Of Various LPG Supply Systems On Exhaust Particle Emission In Spark-Ignited Combustion Engine," *International Journal of Automotive Technology*, vol. 11, no. 6, p. 793–800, 2010.